# RELAXING MUSIC 2 FOR TONGUE DRUM

#### MAJOR SCALE



### FRED BOLDER

ALL MUSIC COMPOSED BY FRED BOLDER

#### Copyright © 2021 by Fred Bolder

All rights reserved. No part of this publication may be reproduced, distributed, or transmitted in any form or by any means, including photocopying, recording, or other electronic or mechanical methods, without the prior written permission of the copyright holder, except in the case of brief quotations embodied in critical reviews and certain other non-commercial uses permitted by copyright law. For permission requests, send a message to <u>fgh.bolder@gmail.com</u>

### Index

Foreword How to read the tables Notes Eins Deux Tres Tέσσερα Vijf Six Sete Osm Yhdeksän Tio Jedanaest Tólf Chords Useful links

#### Foreword

This book contains relaxing music for a steel tongue drum with a major scale. Keep in mind that there exist also tongue drums with another scale like the pentatonic scale. If you play your tongue drum from 1 to i (or 8) and it sounds like "do re mi fa sol la si do", this book is suitable for you. The melodies are written in easy to read tables and on a musical staff. There are links included to hear them. All music in this book is composed by me (Fred Bolder). For every melody there are chord symbols included, in case you want to play a C scale tongue drum together with other musicians. If you have a tongue drum with another major scale, the chords have to be transposed. Depending on the instrument, this can be very easy. Almost all keyboards have a transpose function and for guitars, a capo can be used.

The music is this book is also very suitable for a soprano recorder. When there are two simultaneous notes, play only the highest one.

I wish you a lot of fun playing the beautiful melodies!

Fred


#### How to read the tables

The most important row in a table is the blue colored row with numbers. The numbers correspond with the numbers that are normally on your major scale tongue drum. This book assumes that number 1 is the root note of the scale (see chapter Notes). The number one with a dot above is in the tables written as i. A dot above means one octave higher and a dot below means one octave lower. The row above the numbers indicates the musical notes for a C scale tongue drum. Read the numbers from left to right and play them on the tongue drum. Use the first row to see on which count a note has to be played. If there are more numbers in one box, it means that these notes have to be played simultaneously. The bottom row indicates the hands (L = left, R = right) for the note layout that is written in the Notes chapter. Feel free to play it differently. In the second row the chords are written, to play together with other musicians. If you have a tongue drum with another major scale than C, the chords have to be transposed.

Tempo = 90 beats per minute													
Count	1	&	2	&	3	&	1	&	2	&	3	&	
Chord	An	n				Dm							
Note	С		Е		А		D		F		Α		
Number	1		3		6		2		4		6		
Hand	L		R		L		L		R		L		

Tempo = 90 beats per minute

Take a look how the melody is written on a musical staff.



#### Notes

Here are the notes for a C major scale tongue drum. Keep in mind that the numbers can be different on your tongue drum.


Number	Note
1	C (do)
2	D (re)
3	E (mi)
4	F (fa)
5	G (sol)
6	A (la)
7	B (si)
i	C (do)

Here is a possible note layout. This one is also used in the Chords chapter.

i	4	7	С	F	В
2		3	D		Е
6	1	5	Α	С	G

## Eins

Tempo = 100 beats per minute






https://www.youtube.com/watch?v=tJ7b0TojLKQ

# Deux

Tempo = 100 beats per minute

									_														
1	&	2	&	3	&	4	&	1	&	2	&	3	&	4	&	1	&	2	&	3	&	4	&
С	1	r			1	1	1	G7		<b>-</b>	<b>-</b>	_	r			G7		I —	<b>-</b>			_	-
Е				С				F	Е	F	Е	D				F	Е	F	Е	D	Е	F	D
3				1				4	3	4	3	2				4	3	4	3	2	3	4	2
R				L				L	R	L	R	L				L	R	L	R	L	R	L	L
	r	-			1	1			1	1	1		-		-			r	1	-	-		
1	&	2	&	3	&	4	&	1	&	2	&	3	&	4	&	1	&	2	&	3	&	4	&
C					-	С								G7									
Е	D	Е	F	G				Е				С				F	Е	F	Е	D			
3	2	3	4	5				3				1				4	3	4	3	2			
R	L	R	L	R				R				L				L	R	L	R	L			
	i	1							1	1	1		1		1								
1	&	2	&	3	&	4	&	1	&	2	&	3	&	4	&								
G7		1			-	1		С	1	1	1		1		1								
F	Е	F	Е	D	Е	F	D	Е	D	Е	D	С											
4	3	4	3	2	3	4	2	3	2	3	2	1											
L	R	L	R	L	R	L	L	R	L	R	L	R											
i		1							1	1	1		1		1				1	1	1		
1	&	2	&	3	&	4	&	1	&	2	&	3	&	4	&	1	&	2	&	3	&	4	&
Dr	n	•						С								Dm				G7			
D	С	D	Е	F	Е	F	D	Е	D	Е	F	G				D	С	D		F	G	F	
2	1	2	3	4	3	4	2	3	2	3	4	5				2	1	2		4	5	4	
L	R	L	R	L	R	L	L	R	L	R	L	R				L	R	L		L	R	L	
		•											•		•								
1	&	2	&	3	&	4	&	1	&	2	&	3	&	4	&	1	&	2	&	3	&	4	&
С		-				-	-	Dr	n	-	-		-		-	С							
T.								D	$\alpha$	D	Е	F	E	F	D	Е	D	E	F	G			
Е								D	С	υ	Ľ	Г	Ľ	1	ν	1							
E 3								D 2	1	<b>2</b>	Е 3	<b>4</b>	<u>3</u>	4	2	3	2	3	4	5			
																				<b>5</b> R			
3								2	1	2	3	4	3	4	2	3	2	3	4				
3	&	2	&	3	&	4	&	2	1	2	3	4	3	4	2	3	2	3	4				
<b>3</b> R		2	&	3 G7		4	&	<b>2</b> L	<b>1</b> R	<b>2</b> L	<b>3</b> R	<b>4</b> L	<b>3</b> R	<b>4</b> L	<b>2</b> L	3	2	3	4				
<b>3</b> R		2 D	&			4 E	& D	<b>2</b> L	<b>1</b> R	<b>2</b> L	<b>3</b> R	<b>4</b> L	<b>3</b> R	<b>4</b> L	<b>2</b> L	3	2	3	4				
3 R 1 Dr	n		&	G7	7			2 L 1 C	<b>1</b> R	<b>2</b> L	<b>3</b> R	<b>4</b> L	<b>3</b> R	<b>4</b> L	<b>2</b> L	3	2	3	4				





https://www.youtube.com/watch?v=LfrS3PtFJAs